Children and Young Person's Scrutiny Panel 3rd November 2021

Dr Dagmar Zeuner, Director of Public Health

Merton Public Health Intelligence

3rd November 2021

Enquiries: gary.forbes@merton.gov.uk



Key messages

Cases

- 7 day case rates have been highest in younger age groups, in particular 0-15 year olds 398.3 cases per 100,000 (down from 409.40 previous week) (6th 12th October).
- Trends in case rates have generally been increasing in 11-16 year olds and have been fairly stable in 0-4 and 19-24 year olds in Merton since the end of September.

Testing

Trends in testing have been decreasing in 17-18 year olds (2674.3 per 100,000) and 19-24 year olds (4210.6 per 100,000)
 Pillar 1 & 2 PCR tests in Merton were completed (week ending 18th October)

Væcinations (13th October)

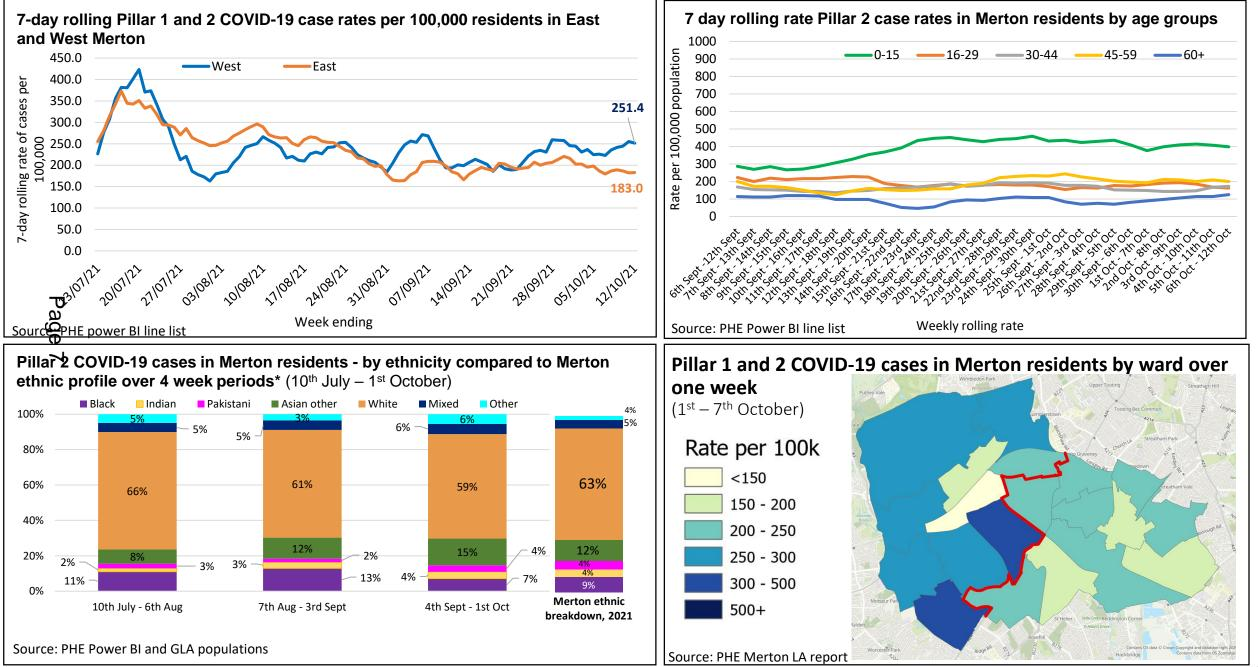
- **2.4% of 10-14 year olds** have been given a vaccine in Merton
- 23.9% of 15-19 year olds have had 1st and 2nd dose vaccines in Merton (25% 1st dose only)
- 52.9% of 20-24 year olds have had 1st and 2nd dose vaccines in Merton (9.5% 1st dose only)
- 56.1% of 25-29 year olds have had 1st and 2nd dose vaccines in Merton (6.9% 1st dose only)

Hospital & Deaths

- NHS admissions COVID Inpatients in SW London were 164 (week ending 6th October) compared to 153 for the previous week
- There has been 1 COVID death (25th Sept-1st Oct) in Merton and none in the previous week. A total of 500 COVID deaths
 in Merton since the start of the pandemic

PCR confirmed COVID-19 cases in Merton residents by age, ethnicity, and geography

3rd November 2021



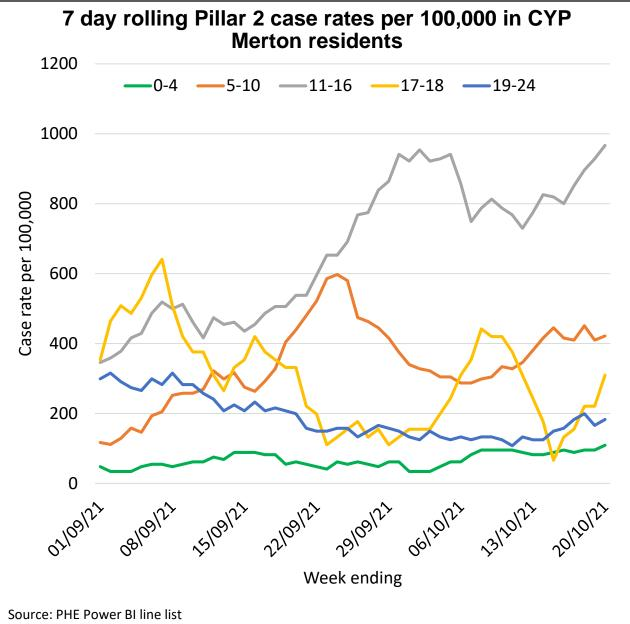
COVID case rates by age group in Children and Young People in Merton (residents)

Key Messages In recent weeks rates have been increasing in 11-16 year . 1200 olds 1000 The highest rates can be seen in 11-16 year olds . compared to other CYP age groups per 100,000 800 Case rates per 100,000 population in CYP specific age groups in Merton residents (numbers in brackets) 600 age rate ∞ Week ending 0-4 yrs Case 11-16 yrs | 17-18 yrs | 19-24 yrs | 25-29 yrs 5-10 yrs 400 **16/10/2021*** 95.6 (14) 415.8 (71) 800.3 (125) 132.6 (**) 157.8 (19) 149.1 (24) 200 **9/10/2021** 95.6 (14) 304.6 (52) 813.1 (127) 419.9 (19) 132.9 (16) 149.1 (24) 0 **2/10/2021** |34.1 (**)| 328.0 (56) |953.9 (149)|154.7 (**)| 124.6 (15) | 111.8 (18)

Please note * case rate data by age breakdown has a time lag compared to overall to all age case rate

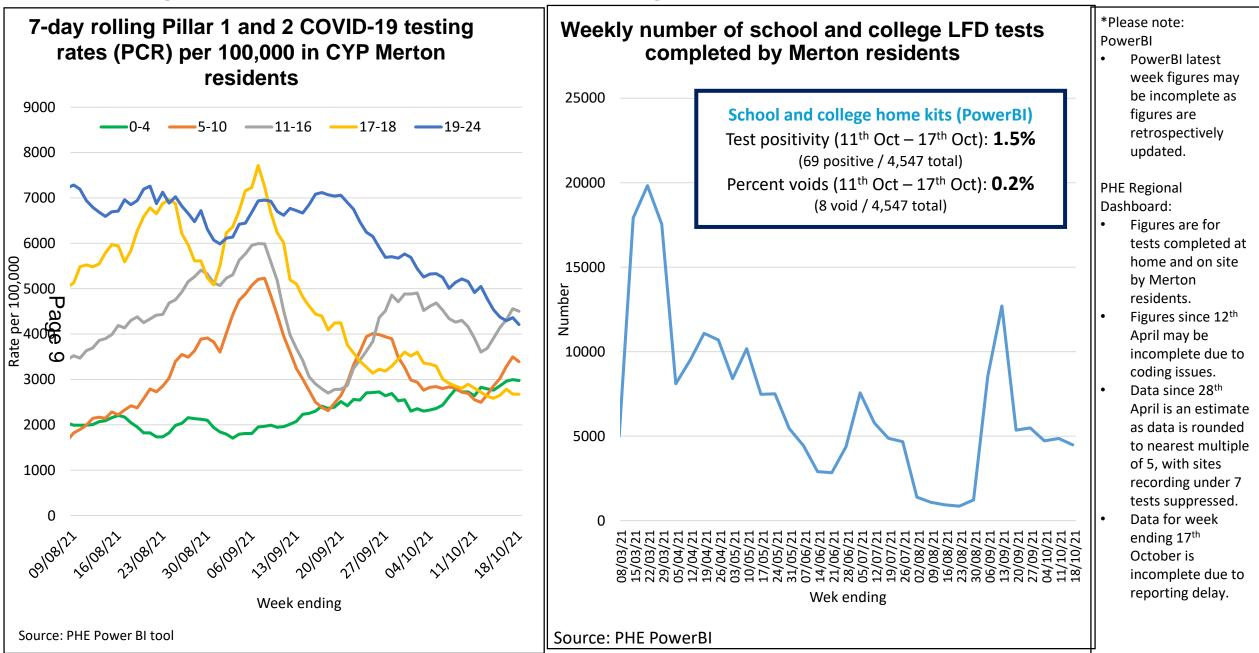
** Small numbers suppressed

Source: PHE power BI tool and GLA 2018 populations



COVID testing rates and LFD tests in Children and Young People in Merton (residents)

3rd November 2021



COVID-19 vaccination uptake by age group and geography

Percentage of Merton residents by age group and MSOA that have received 1st dose of Covid-19 vaccination (as of 3rd October) Age 16+ 40-49 Percent of MSOA population who have received 1st dose Percentage 50-59 60-69 90 +80-89 70-79 60-69 <59 80+ 70-79 Source: NHS COVID-19 vaccinations weekly report 7th October

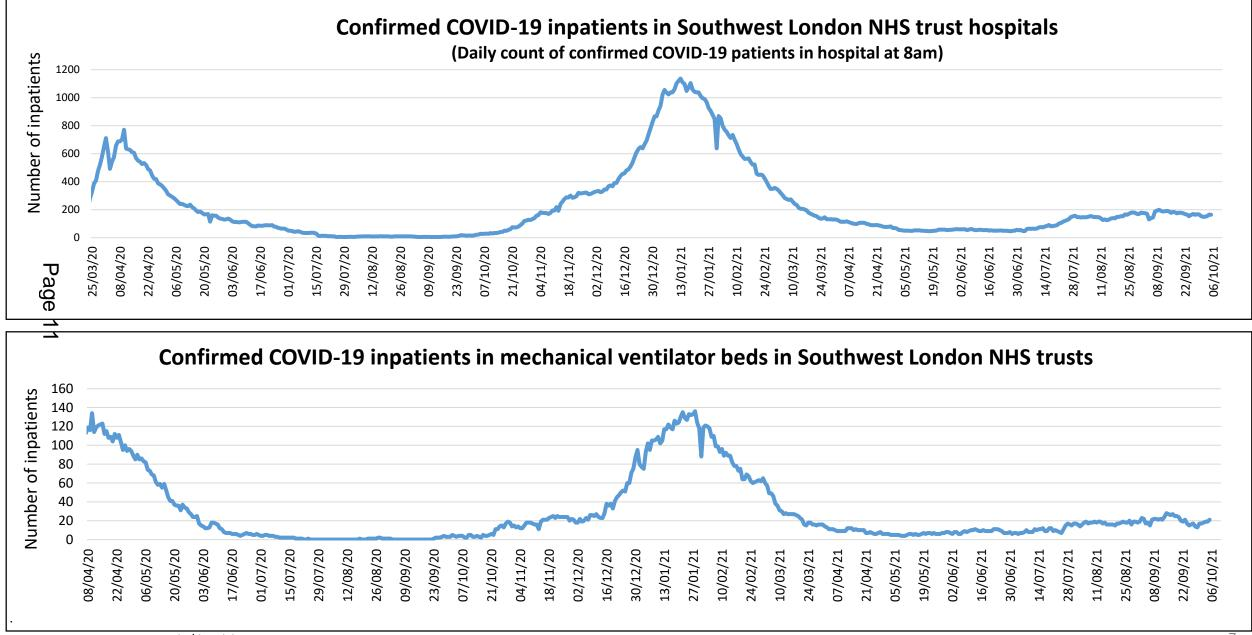
Vaccine uptake by age band among Merton residents (as of 13th October 2021) Change In % unvaccinated since 6th October -1.1% 2.4% 10 - 14 97.5% -0.6% 15 - 19 51.0% 23.9% 25.0% -0.3% 20 - 24 52.9% 37.6% 9.5% * -0.1% 25 - 29 6.9% 37.0% 56.1% -0.1% 30 - 34 56.6% 5.4% 38.0% -0.1% 35 - 39 4.7% 37.4% 57.9% -0.1% 40 - 44 61.4% 4.0% 34.7% 45 - 49 **D** 50 - **6**4 67.2% 3.5% 29.2% -0.1% +0.1%72.8% 3.0% 24.3% 55 - 69 75.2% 3.8% 0.0% 21.0% 60 - 64 65 - 69 78.8% 3.0% 18.2% 0.0% 81.9% 2.2% 15.9% 0.0% 70 - 74 84.9% **2.2%12.9%** 0.0% 75 - 79 85.9% **1.8%12.3%** -0.1% 80+ 84.3% **2.6% 13.1%** 0.0% 0% 20% 40% 60% 80% 100% 2 doses ■ 1 dose ■ Unvaccinated **Total population** Aged 15+ 137,142 12,302 66,385 215,829

Data using NIMS population as denominator Source: PHE power BI

6

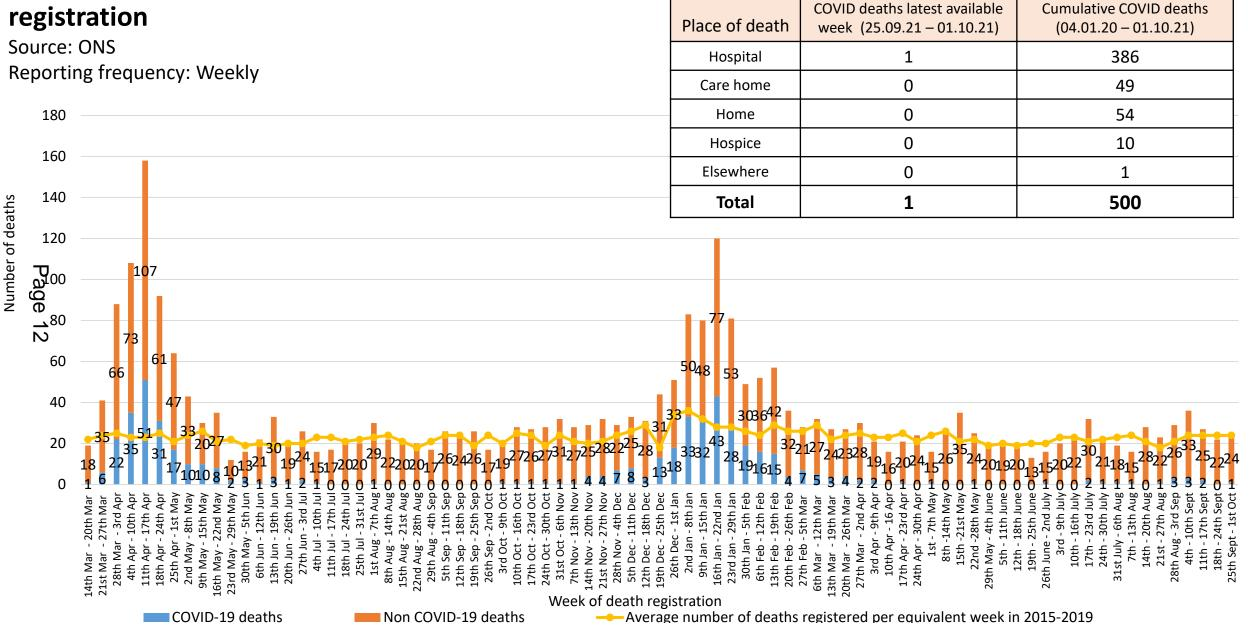
3rd November 2021

COVID-19 NHS-related indicators for Southwest London UPDATED DATA NOT AVAILABLE THIS WEEK



Number of deaths of Merton Residents by week of registration

3rd November 2021



Schools overview in Merton

Key changes for schools for Autumn term:

- No requirement for bubbles; face coverings are no longer required.
- No requirement to undertake routine contact tracing by schools –this will be undertaken by NHS Test and Trace. Individuals are not
 required to self-isolate if they live in the same household as someone with COVID-19 or are a close contact of someone with COVID-19 if
 they are age under 18 and 6 months or have received both doses of their COVID vaccination.
- Schools will continue to implement Infection Prevention and Control measures like ventilation, enhanced cleaning and handwashing measures.
- All Secondary pupils and staff are advised to test twice weekly, including, during the half term.

Outbreaks

- There has been an increase in outbreaks in schools. As of 20th October, there were active 14 outbreaks and 3 situations under investigation in schools. Public health Merton, CSF and Public Health England have been working with schools to support outbreak anagement during twice weekly Outbreak management meetings. GIS mapping is used to identify trends and patterns between different CYP settings and update schools during outbreak meetings.
- PH Merton CYP COVID Team work closely with schools with active outbreaks to implement green, amber and red measures as per LCRC guidance to prevent, reduce and control the spread of infections.

Vaccination

- In addition to the existing CEV eligible cohort, vaccinations for the healthy 12–15-year-old are now being offered to pupils in schools by the School Immunisation team.
- As of 20th October, 8 schools had hosted vaccination sessions. All Merton schools are booked to have sessions by 19 November. Webinar
 for parents of this cohort was organised on 7th October to encourage consent for school immunisations; however, more work is needed to
 increase the consent and uptake in schools.
- A supplementary offer for 12–15-year-olds is available via community vaccination clinics over half term (Centre court, Nelson, Wilson),

This page is intentionally left blank